

PUMP-Rec-12 Rev B

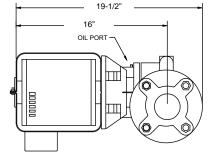
PUMP RECOMMENDATION FOR INTELLI-FIN 1500-2000 WATER HEATER

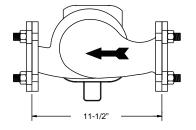
Pump Specifications							
Part No.	HorsePower	Flanges	Valute Material	Flange Material	Vendor	Vendor Product Series	Orientation
ARM3072PAB	3/4	2-1/2"	Bronze	Bronze	Armstrong	2B1060	Vertical

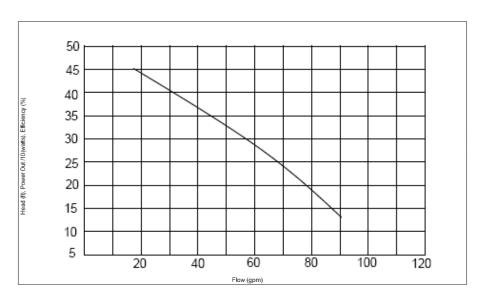
Installation Specifications

	Recommended for		Based on		
Pump	Model Numbers	Maximum GPM	Installation Type		
	Intelli-fin Wtr Htr, IW(N,L) 1500-2000	90 GPM	Single Water Heater piped to a Single Storage Tank		
ARM3072PAB	Based on	Based on			
	Minimum Pipe Diameter	Connecting piping			
	2-1/2"	Maximum 45 feet straight pipe with 6-Elbows, 2-Unions, 2-Ball Valves and 1-Cold Water Inlet Tee			

IMPORTANT: Read the Intelli-fin 1500-2000 Installation and Operation Manual. If the planned system exceeds the pump capacity in flow and/or head see "Pump Curves-All Pumps" for alternate pumps and pump curves.









Lochinvar Corporation • 300 Maddox Simpson Pkwy • Lebanon, TN 37090 • 615-889-8900/Fax: 615-547-1000 www.Lochinvar.com